### **Product data sheet**

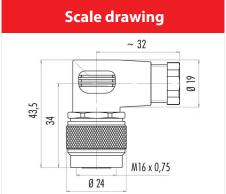
# Miniature connectors

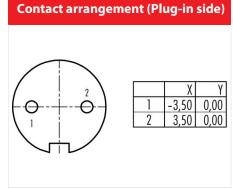


Product description M16 IP67 female angled connector, Contacts: 2, 4.0 - 6.0 mm, shielding is not possible, solder, IP67

Area **M16 IP67 series 723**Order number **99 0102 118 02** 







# You can find the component part drawing on the next page.

# **Technical data**

### **General values**

Connector design
Connector locking system
Termination
Wire gauge (mm)
Wire gauge (AWG)
Cable outlet
Upper limit temperature
Lower limit temperature
Customs tariff number
Packaging Unit

female angled connector screw solder max. 0.75 mm<sup>2</sup> max. 18 4.0 - 6.0 mm 95 °C - 40 °C 85369010 30

### **Electrical values**

Rated current (40 °C)
Rated voltage
Rated impulse voltage
Pollution degree
Overvoltage category
Insulating material group
Insulation resistance
EMC compliance
Degree of protection
Mechanical operation

Contact material Contact plating Contact body material Housing material REACH SVHC

Material

250 V 1500 V 1 II  $\geq 10^{10} \Omega$ shielding is not possible IP67 > 500 Mating cycles

7 A

CAS 96-45-7 (Imidazolidine-2-thione) CAS 7439-92-1 (Lead)

CuSn (bronze) Au (gold)

PBT (UL94 V-0)

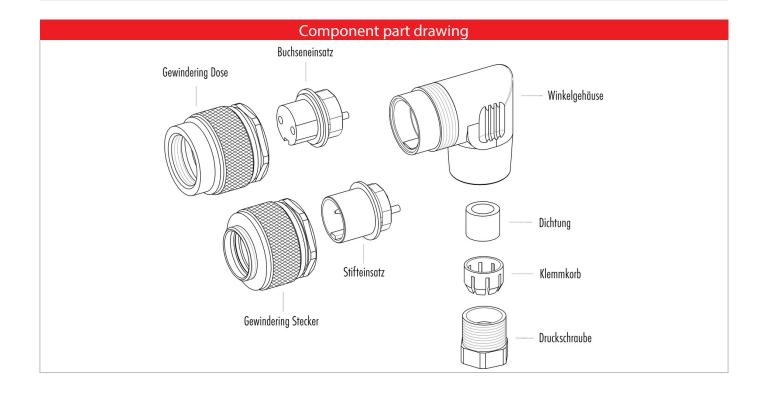
## **Product data sheet**

# Miniature connectors



Product description M16 IP67 female angled connector, Contacts: 2, 4.0 - 6.0 mm, shielding is not possible, solder, IP67

Area **M16 IP67 series 723**Order number **99 0102 118 02** 



### **Product data sheet**

# Miniature connectors



Product description M16 IP67 female angled connector, Contacts: 2, 4.0 - 6.0 mm, shielding is not possible, solder, IP67

Area **M16 IP67 series 723**Order number **99 0102 118 02** 

## Security notices

The connector must not be connected or separated under load. Non-observance and incorrect use can result in personal injury.

The connectors are designed for use in plant, control system and electrical equipment. The end user is responsible for checking whether the connectors are suitable for use in other applications.

Connectors used in electrical circuits containing hazardous life parts must only be assembled and used by or under the supervision of persons with the requisite electrotechnical training, taking the applicable regulations and standards into account.

Connectors with degree of protection IP 67 and IP 68 are not suitable for use under water. When used outdoors, the connectors must be separately protected against corrosion. For further information about IP degrees of protection refer to 'Technical support' in the Download Centre.

The connector is not suitable for mains voltages. Please observe the pollution degrees and the overvoltage category. For further information refer to 'Technical support' in the Download Centre.

To lock the cable connector to the equipment connector, the threaded ring is tightened until it is 'finger-tight' (approx. 50 cNm).